Year 10 Exams

22nd April – 2nd May

Y10 Mock exam timetable

Tuesday 22 April - Friday 2 May

			Morning session	Duration	Afternoon Session	Duration
Week 2	Mon	21-Apr				
	Tue	22-Apr	English Language	1.45	Food	1.30
	Wed	23-Apr	Maths	1.30		
	Thu	24-Apr	Science Biology	1.45/1.15	PE & Sports Science	1.00
	Fri	25-Apr	History	2.00	RE	1.00
	Mon	28-Apr	Science Chemistry	1.45/1.15		
	Tue	29-Apr	MFL French (S&L)	1.30		
Week 1	Wed	30-Apr	DT	2.00	Geography	1.30
	Thu	01-May	Maths	1.30	MFL German (S&L)	1.30
	Fri	02-May	Science Physics	1.45/1.15		

Please register in form/class before coming to the school hall

Remember to bring the correct equipment (Black pen, pencil, ruler, scientific calculator)

Water bottles must be clear plastic

To help you prepare for your GCSEs, this school has a very thorough programme of mock exams.

As a result, past students have always reported feeling totally prepared for their final exams.

When do you need to revise?

A List of your topics and exams

Maths

Shapes Area Volume Angles **English Language**

Creative Writing Language terminology

A Weekly Revision Timetable

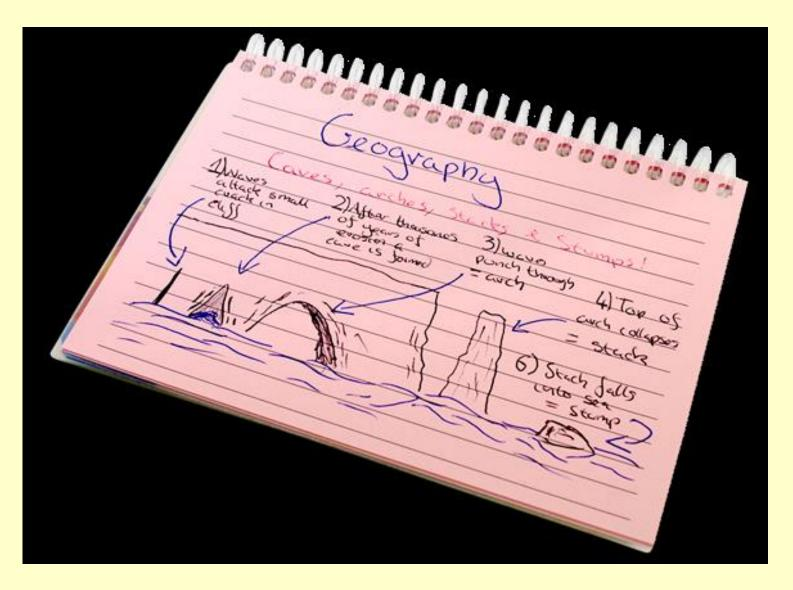
	Mon	Tues	Weds	Thur	Fri	Sat/Sun
Before School?						
Lunch						
After School revision classes						
5pm – 6pm						
6pm – 7pm						
7pm – 8pm						

A Weekly Revision Timetable

	Mon	Tues	Weds	Thur	Fri	Sat/Sun
Before School?						Biology Physics
Lunch		History		DT		Chemistry
After School revision classes			Maths fractions			
5pm – 6pm						
6pm – 7pm	Maths	Biology evolution		Chemistry	English Tempest	
7pm – 8pm						


Keep updating your timetable. Include the topics you will revise.

Revision Cards



- 1. Use notes from your exercise book or a revision guide to create revision cards on each topic.
- Try to reduce the writing from each page down to 4 or 5 points.
- 3. Try to link things from the writing to images.
- 4. Try to use colour coded information.

Revision Cards



Notes

100	
States -	Page-4
	(Survival of the Fittest)
0	Adoptions (8) Adoptions]
- a	Steries Wariation + Fittness * environment change * natural selection
9411.	ist matural selection
- Hold	the concurrence
6	vie Variations) can produce new species
	Successfut
(4) (an allow) traits are -> high
	species to Fit passed to Fartility
	species to Fit passed to featility *reproduce better * offspring than others. 3 not fit =
	than others. 3 not fit = - low
F O	organism will not Fertility 9
U U	Natural Selection produce good weather A
*	Natural Selection produce good weather any heritable traits traits. Food environment = variable = changing space
4	traits = v beneticial resources
	X detrimental = harmful
-	environmental
-	pressures
-	
-	

Your Revision Guides

Childhood and Growing Up

Mickey and Edward are desperate to grow up — even being eight years old feels like a dream. When the barrel of laughs they'd expected — at least next. Mickey and Edward are desperate to grow op-do get older, however, life isn't exactly the barrel of laughs they'd expected — at least, not for Mick

Childhood is presented as a time of innocence

- 1) Childhood is mostly presented as a carefree part of life. Russell uses recurring imagery of things like sharing sweets and getting up to mischief to create a sense of a never-ending game.
- 2) Childhood games don't have consequences. If you die, you can simply "cross your fingers" and "count to ten" and you're no longer dead.
- 3) Sometimes innocence is a source of comedy. For example, Mickey and Edward try to work out what type of plate Sammy has in his head, and decide it can't be a "side plate" because "it's on the top"

Theme — Friendship

Russell also contrasts relationships in childhood and adulthood. As a child, Edward simply asks Mickey to be his "best friend", and that's that. As adults, their relationship becomes more complicated.

4) The children's innocence also acts as a reminder of the adults problems. Edward doesn't understand why Mrs Johnstone can't buy a new house "just like that", which emphasises how different her financial situation is from his.

5) Childhood is not completely carefree. The Johnstone children and hungry, and Edward doesn't want to move away but has no doesn't Despite this, childhood problems are far less serious than adult put

Character - Mickey

emphasised by

Growing up is portrayed as divisive and difficult

- 1) Both Mickey and Edward become self-conscious about their appearance as teenagers. They complain about "permanent acne" and "ears that stand out"
- 2) Both brothers also find girls difficult. Edward has "read about it", and recites a passage of advice to Mickey, but admits that he will "hardly ever see a girl" at boarding school.
- 3) Mickey, meanwhile, is pursued by Linda, but when he tries to tell her how he feels, "the words just disappear".
- 4) When they are children, Linda is a <u>friend</u> to both boys, but as they being "nearly eight grow up the twins are pushed apart by their feelings for her. It's finding adult life seem Si out about Linda and Edward's affair that tips Mickey over the edge.
- 5) The twins are also divided by their different lifestyles as young adults. ace" after the ro Mickey says that he "grew up", but Edward "didn't need to". This shows that growing up is about more than getting older - it is also about taking on adult responsibilities. Mickey is forced to do this straight away, but university extends Edward's youth, so he doesn't need to be an adult. This difference pushes them apart

Write about how the characters change as they get old

ember that the play covers more than two decades of the characters' lives me pretty big changes in that time. Show the examiner that you've thought about the

Childhood = innocence

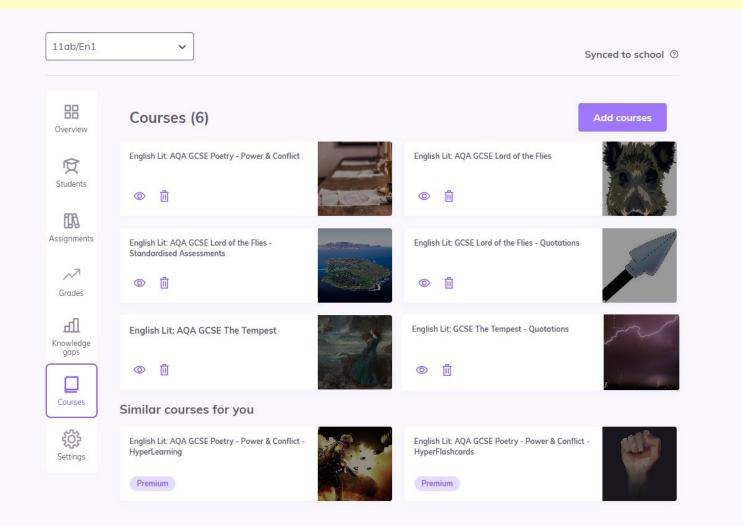
Childhood = carefree, imagery of sweets, mischief. Childhood = never-ending game Childhood games – no consequences Childhood innocence links to class)not understanding buying a house)

Growing up = divides and difficulties

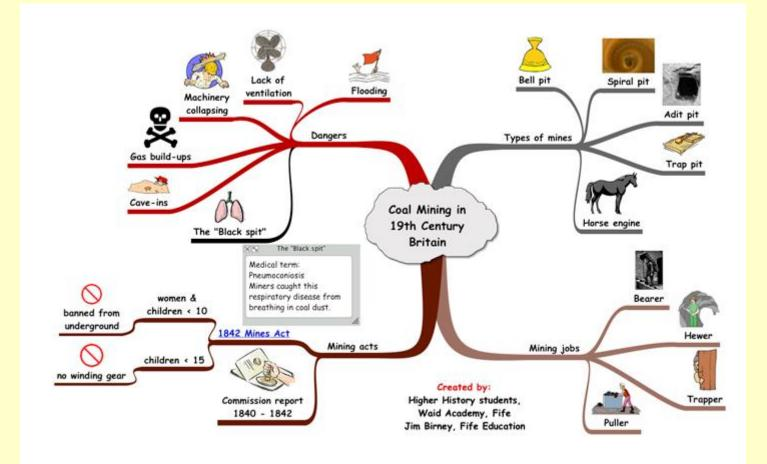
Both get worried about appearance Find girls difficult Pushed apart by feelings for Linda Divided by lifestyles, adult responsibilities. Mickey has to grow up faster.

Section Four - Themes

Seneca



Mindmaps



Websites

http://www.bbc.co.uk/schools/gcsebitesize/en glish_literature/proselordflies/

Pastoral Support

We understand GCSE mock exams can be a stressful time. Please remember Pastoral Support is available to ALL students. You can request Pastoral Support via your Form Tutor or at Reception.

KS4 PASTORAL TEAM

Mrs Ashton – Head of KS4, Deputy Safeguarding Officer, Careers Lead Key Stage Office on DT Corridor

Ms Walker – Pastoral Officer and Family Outreach Worker KS4 Pastoral Building

If you need support

You should always tell someone about the things you're worried about. You can tell a friend, parent, guardian, teacher, pastoral team or another trusted adult.

If you're struggling with your mental health, going to your GP can be a good place to start to find help. Your GP can let you know what support is available to you, suggest different types of treatment and offer regular check-ups to see how you're doing.

If you're in need of in-the-moment support you can contact **Shout 85258**. It's a free, 24/7 text messenger support service for anyone in the UK. **Text the word "SHOUT" to 85258 to start a conversation.**

Exam Stress – BBC Bitesize <u>Exams: how to deal with exam stress -</u> <u>BBC Bitesize</u>

When you are feeling the stress, get talking.

- Remind yourself that a certain amount of stress is motivation. Use the emotion to improve your performance
- Talk to friends. They're there to help. Talking to them will help you realise you're not alone and they'll give you support
- Talk to your teachers or parents. They will have a different perspective to you. They can help you problem solve and find practical solutions
- Take regular breaks
- Revise with friends. This can be great as you keep up your social life and you don't feel isolated and alone
- Practice mindfulness and concentrate on your breathing.